Be Inspired to Create an Indigenous Australian Artwork

Dot Painting

You will need: Black Construction paper

Pencil

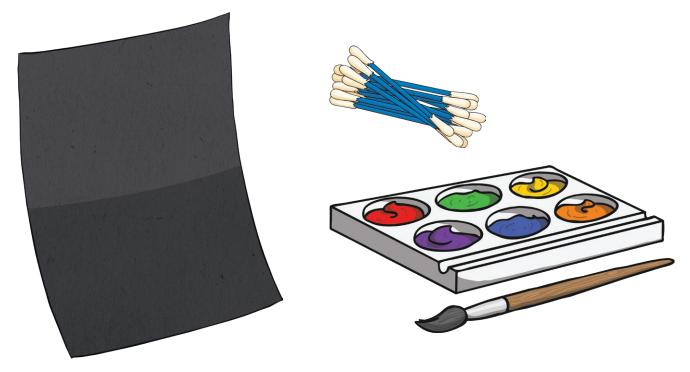
Paint

Round Sponge Brush or cotton swabs




Instructions

- 1. Draw your own image in pencil, or trace an image from the templates below.
- 2. Use a round sponge brush or cotton swabs to fill in the image using only dots. Be sure to complete the foreground and background.

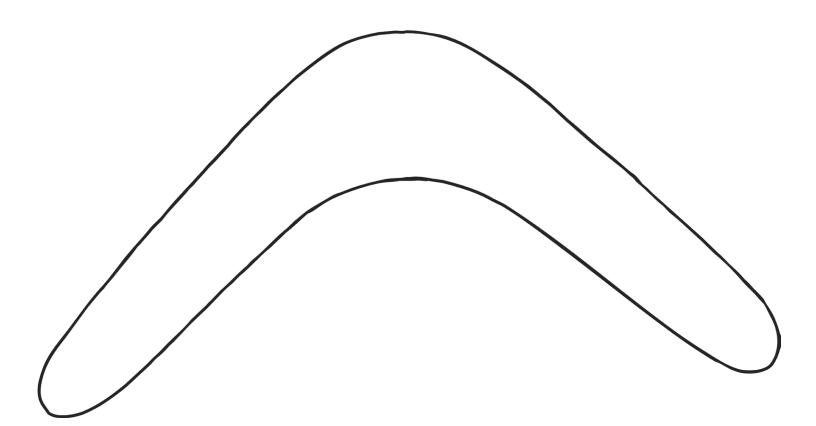






























visit twinkl.com.au